### Within Conservation Areas: Acceptable example of plans/photographs to accompany applications for windows

## Existing

Clearly labelled windows on a photograph showing the whole frontage of the building.



FRONT LOWER **BAY WINDOWS** 

### Clearly labelled photograph of side elevation even where tricky to see in its entirety.

PICTURE 2

[H] REAR FIRST FLOOR BEDROOM

[I] REAR GROUND FLOOR LOUNGE

[J] REAR LOWER SIDE KITCHEN (SEE PICTURE 5) DOCUMENT 3

PICTURE 3

[X & Y]

WINDOWS X & Y NOT TO BE REPLACED & NOT INCLUDED IN THE APPLICATION

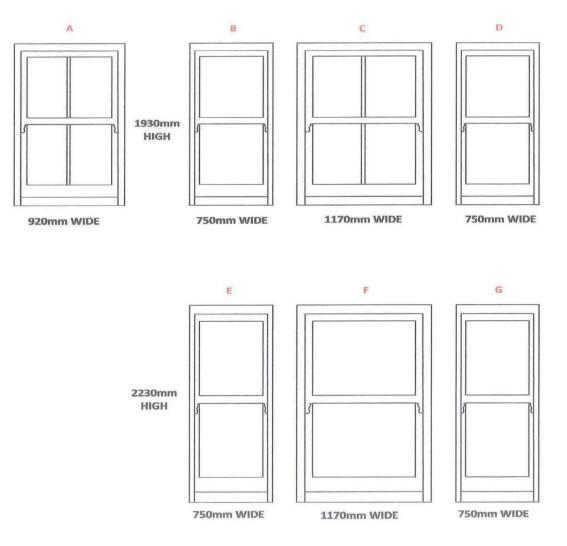




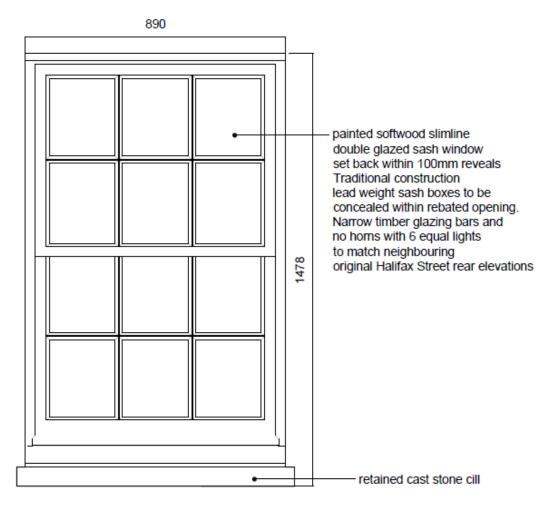
## Proposed:

•

Drawings of replacement windows are cross referenced to photographs with letters and the dimension of the windows are annotated

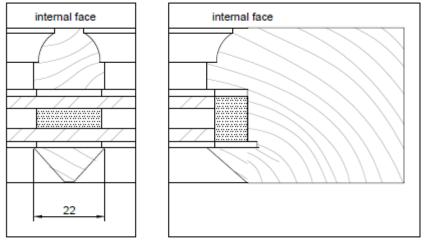


It is also helpful to annotate plans:



ELEVATION 1:10

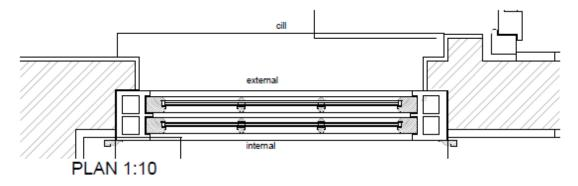
# Glazing Bar:



MOULDINGS 1:1

# Cross section of sash:

View from above



### Cross section of sash:

### View from side

