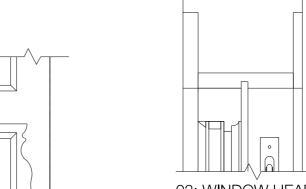
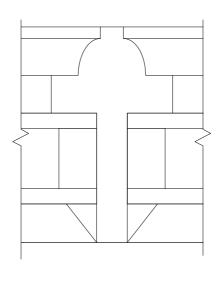


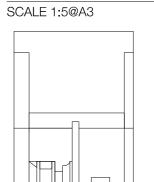
01. GLAZING BAR SCALE 1:5@A3



06: HORN PROFILE SCALE 1:5@A3



07: GLAZING BAR SCALE 1:1@A3



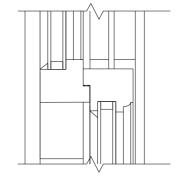
02: BOX

 (\circ)

 \odot

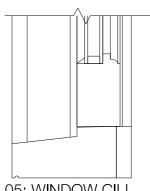
03: WINDOW HEAD





04: MEETING RAILS

SCALE 1:5@A3



05: WINDOW CILL SCALE 1:5@A3

NOTE:

- Do not scale from this drawing. - Used figured dimensions only. (dims given in mm unless otherwise stated)
- All dimensions to be checked on-site.
- Any discrepancies to be reported to the architect before any work commences.
- Gruff Limited ©



CLIENT

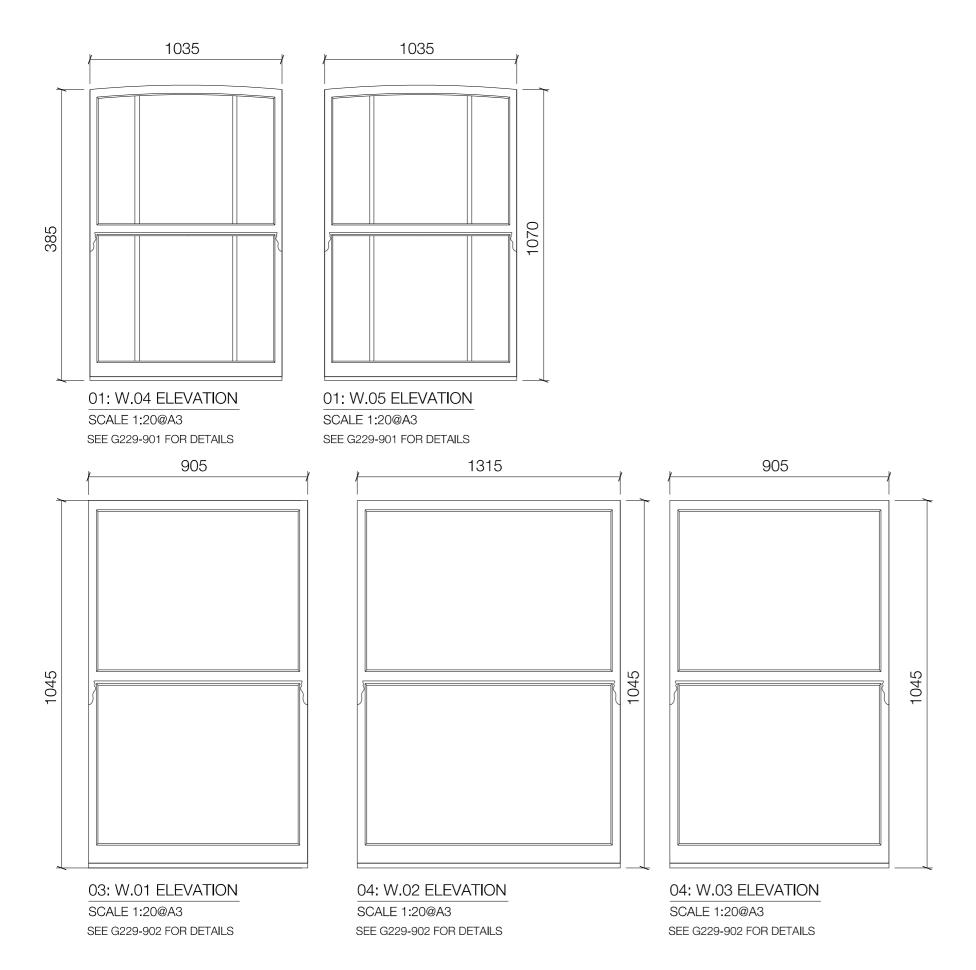
PROJECT

SASH WINDOW JOINERY DETAILS KEY

DATE	JOB NO.	DRAWN BY	PURPOSE
01.11.18			Р
SCALE @ A3	NUMBER		REV.
1:10	G229-901		_

ALL DIMENSIONS ARE FOR REFERENCE ONLY

SCALE 1:10 @A3



TRADITIONAL BOX SASH DOUBLE GLAZED WINDOWS, WITH BRUSHES, LOCKS AND GENERAL IRONMONGERY

- Do not scale from this drawing. - Used figured dimensions only.

REASON FOR ISSUE

- (dims given in mm unless otherwise stated)
- All dimensions to be checked on-site.

- | 01.11.18 | ISSUED FOR PLANNING

- Any discrepancies to be reported to the architect before any work commences.
- Gruff Limited ©



CLIENT

PROJECT

SASH WINDOW JOINERY **DETAILS KEY**

DATE DRAWN BY PURPOSE 01.11.18 Ρ ALL DIMENSIONS ARE FOR REFERENCE ONLY SCALE @ A3 1:20 G229-903

SCALE 1:20 @A3